

Service Parts Diagrams

For Model:

SB640

SB660

SB680

SB685

SB690

Service Parts Diagrams Revision History

Revision 1 - September, 2005

New document

Revision 2 - January, 2006

- Added Floor Stand screw 30-01011
- Reduced quantity of 30-00892 to 8
- Added 93-00511-00, 93-00510-00 and 93-00506-00 Pen Tray to controller cables

Revision 3 - June, 2006

Added new RoHS part numbers

Revision 4 - November, 2006

- Changed FS6 screw from 30-01011-20 to 30-01044-20
- Changed FS6 screw from 30-00982-20 to 30-01043-20

Revision 5 - July, 2007

- Add 30-01065-20, whiteboard only FRU's, and additional floor stand components
- Change 20-00631-00 to 20-00631-21
- Change 20-00630-00 to 20-00630-21
- Change 20-00632-00 to 20-00632-20
- Change 20-00633-00 to 20-00633-20
- Change 20-00634-00 to 20-00634-20
- Change 20-00635-00 to 20-00635-20

Revision 6 - May, 2008

- Add SB685
- Change 52-00252-01 to 52-00252-20
- Change 52-00230-01 to 52-00230-20
- Change 52-00262-10 to 52-00262-20
- Change 52-00288-01 to 52-00288-20
- Add reference to new serial number location

Revision 7 - May, 2009

- Add RPEN-ER
- Add 20-01028-20
- Change 30-01034-20 to 30-01043-20 on page 8

Revision 8 - January, 2010

- Change 52-00483-21 to 52-00483-22
- Move FS670, FS640 and TS640 into individual documents

Revision 9 - May, 2010

Change 52-00316-00 to 52-00653-20

Revision 10 - June, 2011

- Remove FRU-SC9
- Add FRU-SC12-SB600 and FRU-SC9-UF35

Revision 11 - April, 2012

- Remove 52-00262-20, 20-00635-20, 20-00634-20, 52-00653-20, 52-00252-20, 20-00633-20, 20-00632-20, 52-00230-20, 20-00631-21, 20-00630-21, 52-00483-22, and 52-00288-20
- Change 93-00507-00 to 93-00828-20

Standard Warranty Terms

Base Product: Five-year limited equipment warranty upon registration

First Customer Ship: October, 2005



3636 Research Road NW Calgary, AB T2L 1Y1 CANADA

Support +1.403.228.5940 or Toll Free 1.866.518.6791 (Canada/U.S.)

Support Fax +1.403.806.1256

www.smarttech.com/contactserviceparts www.smarttech.com





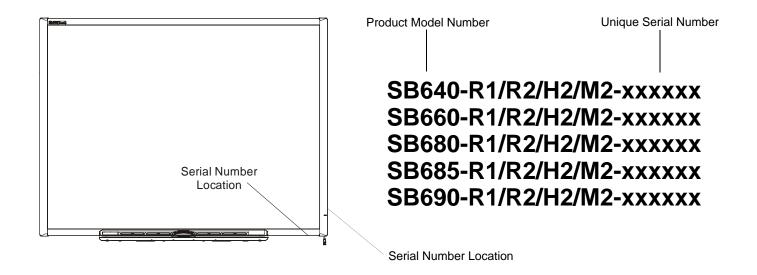
Service Parts Diagrams for the SMART Board 600 Series Interactive Whiteboards

Identifying Your Product Using the Serial Number	1
Ordering Parts	1
SB640 Parts	2
SB660 Parts	3
SB680 Parts	
SB685 Parts	
SB690 Parts	_
VDVVV I UI to	



Identifying Your Product Using the Serial Number

To make sure that you have the correct service parts diagrams, you must verify the serial number of your SMART Board interactive whiteboard. The serial number will be located on either the bottom bezel on the right hand side or on the side of the right hand bezel as shown below. An example of the serial number format is shown below.



Ordering Parts

Customers

To order any of the parts in these service parts diagrams, contact your local reseller. To find a reseller near you, visit www.smarttech.com/where.

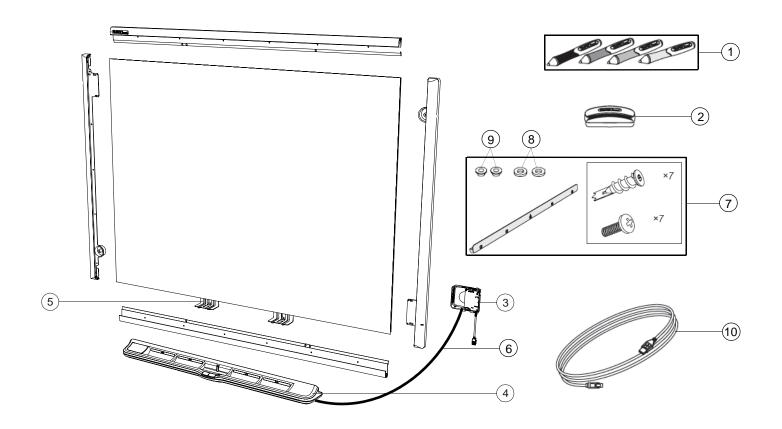
Dealers and Distributors

For specific technical and pricing enquiries in regards to these diagrams please contact our service parts department. Pricing is also available on-line via the SOURCE website (source.smarttech.com).

Web Form: www.smarttech.com/contactserviceparts

Phone: 1.888.42.SMART International: +1.403.245.0333

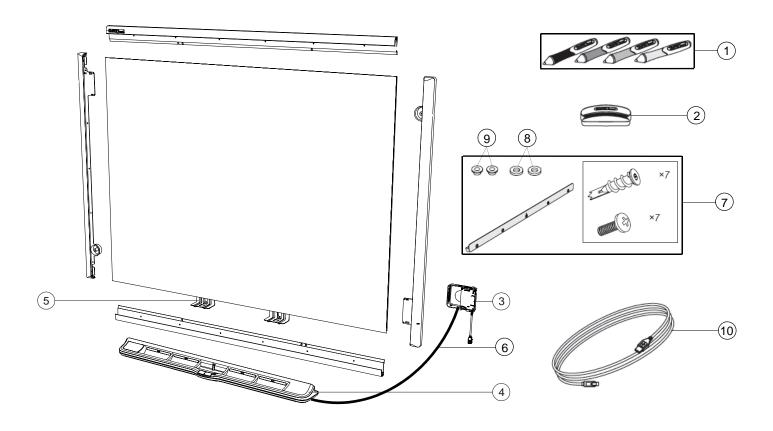
SB640 Parts



Item	Part No.	Qty	Description
1	RPEN	1	Replacement Pens - Set of Four (Black, Red, Blue, Green)
2	FRU-ERA-006	1	FRU, eraser
3	FRU-SC12-SB600	1	FRU, SC12, master controller, SB600 NOTE: FRU-SC9 has been discontinued and this is now the replacement controller for all single touch 600 series SMART Boards except those installed with a Unifi 35 projector.
3	FRU-SC9-UF35	1	FRU, SC9, master controller (required for Unifi 35 systems only) NOTE: Compatible and required only for single touch 600 series SMART Boards installed with a Unifi 35 projector.
4	FRU-PT13	1	FRU, pen tray, PT13
5	51-00432-02	2	Bracket, mounting, pen tray
6	93-00511-00	1	Cable, I ² C, 14" (36 cm), pen tray to controller, SB640
7	FRU-SB6WM	1	FRU, wall mount kit NOTE: Includes mounting bracket, screws, washers, and drywall anchors.
8 9	30-01025 30-01065-20	2 2	Washer, No. 10, flat, nylon Washer, No. 10, shoulder, nylon NOTE: May be required when attaching the SMART Board to a metal surface.
10	93-00828-20	1	Cable, USB, A-B, 16' (5.0 m)
Not shown	RPEN-ER	1	Replacement Pens and Eraser - Set of Four (Black, Red, Blue, Green) NOTE: Includes items 1 and 2.
Not shown	30-00934	20	Screw, No. 8 × 5/16", trim, wafer head NOTE: For attaching bezels and pen tray mounting brackets.
Not shown	30-00915-20	1	Screw, No. 8 x 1/2", Phillips, pan head, for plastics NOTE: For attaching the controller to the SMART Board interactive whiteboard.

Not shown FRU-PKG-	SB640 1	FRU, packaging, SB640
Not shown FRU-SB64	0WB 1	FRU, SB640, Whiteboard only NOTE: Does not include pen tray, controller, or accessories.

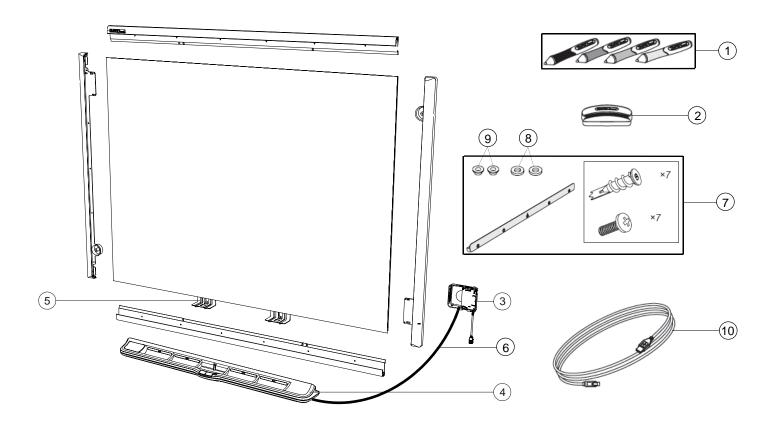
SB660 Parts



Item	Part No.	Qty	Description
1	RPEN	1	Replacement Pens - Set of Four (Black, Red, Blue, Green)
2	FRU-ERA-006	1	FRU, eraser
3	FRU-SC12-SB600	1	FRU, SC12, master controller, SB600 NOTE: FRU-SC9 has been discontinued and this is now the replacement controller for all single touch 600 series SMART Boards except those installed with a Unifi 35 projector.
3	FRU-SC9-UF35	1	FRU, SC9, master controller (required for Unifi 35 systems only) NOTE: Compatible and required only for single touch 600 series SMART Boards installed with a Unifi 35 projector.
4	FRU-PT13	1	FRU, pen tray, PT13
5	51-00432-02	2	Bracket, mounting, pen tray
6	93-00510-00	1	Cable, I ² C, 20" (51 cm), pen tray to controller, SB660
7	FRU-SB6WM	1	FRU, wall mount kit NOTE: Includes mounting bracket, screws, washers, and drywall anchors.
8 9	30-01025 30-01065-20	2 2	Washer, No. 10, flat, nylon Washer, No. 10, shoulder, nylon NOTE: May be required when attaching the SMART Board to a metal surface.
10	93-00828-20	1	Cable, USB, A-B, 16' (5.0 m)
Not shown	RPEN-ER	1	Replacement Pens and Eraser - Set of Four (Black, Red, Blue, Green) NOTE: Includes items 1 and 2.
Not shown	30-00934	26	Screw, No. 8 × 5/16", trim, wafer head NOTE: For attaching bezels and pen tray mounting brackets.
Not shown	30-00915-20	1	Screw, No. 8 x 1/2", Phillips, pan head, for plastics NOTE: For attaching the controller to the SMART Board interactive whiteboard.

Not shown FF	RU-PKG-SB660	1	FRU, packaging, SB660
Not shown FF	RU-SB660WB	1	FRU, SB660, Whiteboard only NOTE: Does not include pen tray, controller, or accessories.


SB680 Parts



Item	Part No.	Qty	Description
1	RPEN	1	Replacement Pens - Set of Four (Black, Red, Blue, Green)
2	FRU-ERA-006	1	FRU, eraser
3	FRU-SC12-SB600	1	FRU, SC12, master controller, SB600 NOTE: FRU-SC9 has been discontinued and this is now the replacement controller for all single touch 600 series SMART Boards except those installed with a Unifi 35 projector.
3	FRU-SC9-UF35	1	FRU, SC9, master controller (required for Unifi 35 systems only) NOTE: Compatible and required only for single touch 600 series SMART Boards installed with a Unifi 35 projector.
4	FRU-PT13	1	FRU, pen tray, PT13
5	51-00432-02	2	Bracket, mounting, pen tray
6	93-00506-00	1	Cable, I ² C, 25 1/2" (65 cm), pen tray to controller, SB680
7	FRU-SB6WM	1	FRU, wall mount kit NOTE: Includes mounting bracket, screws, washers, and drywall anchors.
8	30-01025	2	Washer, No. 10, flat, nylon
9	30-01065-20	2	Washer, No. 10, shoulder, nylon NOTE: May be required when attaching the SMART Board to a metal surface.
10	93-00828-20	1	Cable, USB, A-B, 16' (5.0 m)
Not shown	RPEN-ER	1	Replacement Pens and Eraser - Set of Four (Black, Red, Blue, Green) NOTE: Includes items 1 and 2.
Not shown	30-00934	26	Screw, No. 8 × 5/16", trim, wafer head NOTE: For attaching bezels and pen tray mounting brackets.
Not shown	30-00915-20	1	Screw, No. 8 x 1/2", Phillips, pan head, for plastics NOTE: For attaching the controller to the SMART Board interactive whiteboard.

Not shown FRU-PI	KG-SB680 1	FRU, packaging, SB680
Not shown FRU-Si	B680WB 1	FRU, SB680, Whiteboard only NOTE: Does not include pen tray, controller, or accessories.

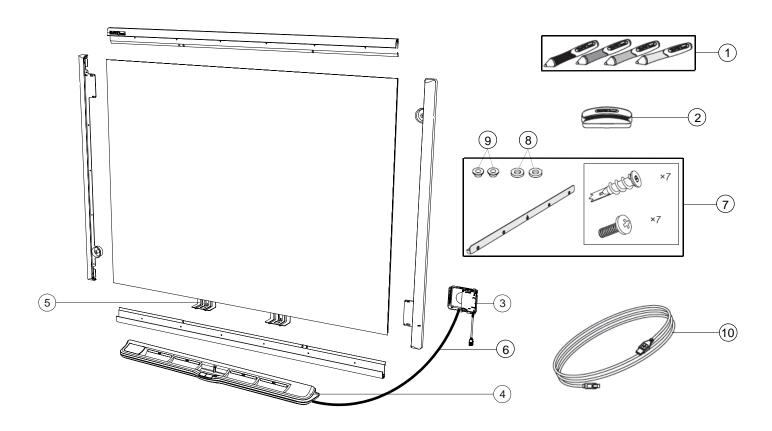
SB685 Parts



Item	Part No.	Qty	Description
1	RPEN	1	Replacement Pens - Set of Four (Black, Red, Blue, Green)
2	FRU-ERA-006	1	FRU, eraser
3	FRU-SC12-SB600	1	FRU, SC12, master controller, SB600 NOTE: FRU-SC9 has been discontinued and this is now the replacement controller for all single touch 600 series SMART Boards except those installed with a Unifi 35 projector.
3	FRU-SC9-UF35	1	FRU, SC9, master controller (required for Unifi 35 systems only) NOTE: Compatible and required only for single touch 600 series SMART Boards installed with a Unifi 35 projector.
4	FRU-PT13	1	FRU, pen tray, PT13
5	51-00432-02	2	Bracket, mounting, pen tray
6	93-00580-20	1	Cable, I ² C, 35 1/2" (90 cm), pen tray to controller, SB685
7	FRU-SB6WM	2	FRU, wall mount kit NOTE: Includes mounting bracket, screws, washers, and drywall anchors.
8	30-01025	2	Washer, No. 10, flat, nylon
9	30-01065-20	2	Washer, No. 10, shoulder, nylon NOTE: May be required when attaching the SMART Board to a metal surface.
10	93-00828-20	1	Cable, USB, A-B, 16' (5.0 m)
Not shown	RPEN-ER	1	Replacement Pens and Eraser - Set of Four (Black, Red, Blue, Green) NOTE: Includes items 1 and 2.
Not shown	30-00934	30	Screw, No. 8 x 5/16", trim, wafer head NOTE: For attaching bezels and pen tray mounting brackets.
Not shown	30-00915-20	1	Screw, No. 8 x 1/2", Phillips, pan head, for plastics NOTE: For attaching the controller to the SMART Board interactive whiteboard.

Not shown FRU-PI	KG-SB685 1	FRU, packaging, SB685
Not shown FRU-SI	B685WB 1	FRU, SB685, Whiteboard only NOTE: Does not include pen tray, controller, or accessories.

SB690 Parts



Item	Part No.	Qty	Description
1	RPEN	1	Replacement Pens - Set of Four (Black, Red, Blue, Green)
2	FRU-ERA-006	1	FRU, eraser
3	FRU-SC12-SB600	1	FRU, SC12, master controller, SB600 NOTE: FRU-SC9 has been discontinued and this is now the replacement controller for all single touch 600 series SMART Boards except those installed with a Unifi 35 projector.
3	FRU-SC9-UF35	1	FRU, SC9, master controller (required for Unifi 35 systems only) NOTE: Compatible and required only for single touch 600 series SMART Boards installed with a Unifi 35 projector.
4	FRU-PT13	1	FRU, pen tray, PT13
5	51-00432-02	2	Bracket, mounting, pen tray
6	93-00580-20	1	Cable, I ² C, 35 1/2" (90 cm), pen tray to controller, SB690
7	FRU-SB6WM	2	FRU, wall mount kit NOTE: Includes mounting bracket, screws, washers, and drywall anchors.
8	30-01025	2	Washer, No. 10, flat, nylon
9	30-01065-20	2	Washer, No. 10, shoulder, nylon NOTE: May be required when attaching the SMART Board to a metal surface.
10	93-00828-20	1	Cable, USB, A-B, 16' (5.0 m)
Not shown	RPEN-ER	1	Replacement Pens and Eraser - Set of Four (Black, Red, Blue, Green) NOTE: Includes items 1 and 2.
Not shown	30-00934	30	Screw, No. 8 x 5/16", trim, wafer head NOTE: For attaching bezels and pen tray mounting brackets.
Not shown	30-00915-20	1	Screw, No. 8 x 1/2", Phillips, pan head, for plastics NOTE: For attaching the controller to the SMART Board interactive whiteboard.

Not shown FRU-P	KG-SB690 1	FRU, packaging, SB690
Not shown FRU-S	B690WB 1	FRU, SB690, Whiteboard only NOTE: Does not include pen tray, controller, or accessories.